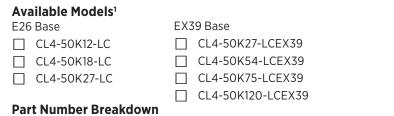
superbrightleds.com

CL4 Series

LED Corn Bulb Specifications



Example: CL4-50K75-LCEX39



Voltage 100-277 VAC









Description

These LED corn bulbs are an energy efficient and low maintenance replacement to incandescent or metal halide bulbs. The standard E26 or EX39 mogul screw base can be used in new construction or retrofit applications. Integrated aluminum heatsinks provide thermal dissipation and ensure the bulb can be used in fully enclosed fixtures.

Mechanical

- Aluminum housing and polycarbonate lens
- IP64 rated
- Enclosure rated
- Operating temperature: -40°-113° F (-40°-45° C)

Electrical

- 100-277 VAC input (E26 base 120 VAC only)
- · 4kV integrated surge protection
- ≥0.9 power factor
- 50,000 hour LED lifetime

Photometrics

- 360° beam angle
- 80+ CRI

Ballast Compatibility

Ballast bypass is required for these bulbs.

Application

These easily replace inefficient incandescent or metalhalide bulbs found in fixtures commonly used for high bay lights, bollards, wall packs, parking lot lights, and other commercial and industrial applications.

]		
Series	ССТ	Wattage	LED Maker	Lei	ns	Ва	se
CL4	50K [5000K]	12W [45 W] 18W [18 W] 27W [27 W]	L	C [Cle		bla [E2	
		27W [27 W] 54W [54 W] 75W [75 W] 120W [120 W]	[Lumileds]		ear]	EX [EX	

Certifications and Compliances

These are UL Listed under file E477606 in compliance with UL 1993 (OOLV), UL Classified under file E348221 in compliance with UL 1598C (IFAR).





Warranty

5-year warranty

Product Page QR Code



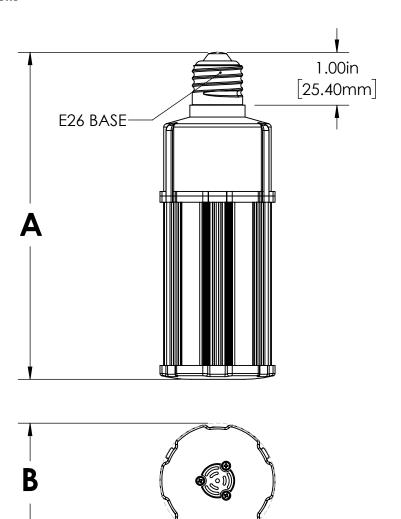




CL4 Series

LED Corn Bulb Specifications

Dimensions



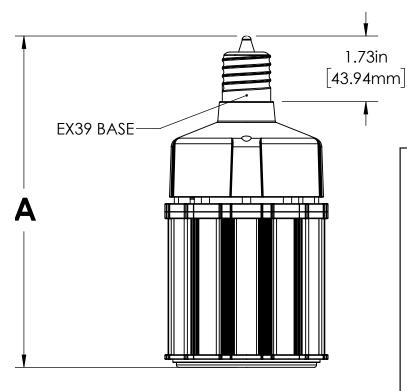
Model CL4-	50K12-LC	50K18-LC	50K27-LC
А	4.9 in.	5.7 in.	6.7 in.
	(125 mm)	(145 mm)	(170 mm)
В	Ø 2.4 in.	Ø 2.4 in.	Ø 2.4 in.
	(61 mm)	(61 mm)	(61 mm)

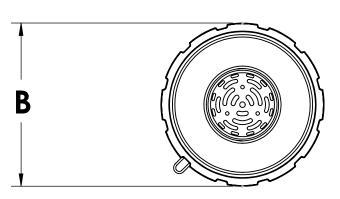


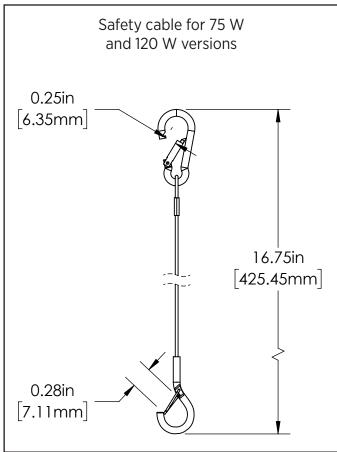
CL4 Series

LED Corn Bulb Specifications

Dimensions







Model CL4-	50K27-LCEX39	50K54-LCEX39	50K75-LCEX39	50K12O-LCEX39
А	7.3 in.	9.9 in.	9.9 in.	11.3 in.
	(185 mm)	(252 mm)	(252 mm)	(286 mm)
В	Ø 2.4 in.	Ø 3.3 in.	Ø 5.1 in.	Ø 5.1 in.
	(61 mm)	(85 mm)	(130 mm)	(130 mm)



LED Corn Bulb Specifications

Specifications

Model CL4-		50K12-LC	50K18-LC	50K27-LC	50K27-LCEX39	50K54-LCEX39	50K75-LCEX39	50K12O-LCEX39	
Base Type		E26 medium			EX39 mogul				
Lumens		1,800	2,700	4,050	4,050	8,100	11,250	18,000	
Operating Voltage		120 VAC			100-277 VAC				
Power Co	onsumption	12 W	18 W	27 W	27 W	54 W	75 W	120 W	
Current	120 VAC	100 mA	150 mA	225 mA	225 mA	450 mA	625 mA	1 A	
Draw	277 VAC	N/A		97 mA	195 mA	271 mA	443 mA		
Eff	Efficacy		150 lm/W						
Color Te	Color Temperature		5000K						
Bean	Beam Angle		360°						
CRI		80+							
Dimming		N/A							
Surge Protection		4 kV					6	6 kV	
IP Rating		IP64							
Ambient Operating Temperature		-40°-113° F (-40°-45° C)							
Rated Life (L70)		50,000 hours							

Wiring Diagram

