

ALD2 Series

LED Parking Lot Area Light Specifications

Project	
Date	Type

ALD2-50K24W-C-BRC3-FM

Available Models¹

- ☐ ALD2-50K10W-C-BRC3
- ☐ ALD2-50K15W-C-BRC3
- ☐ ALD2-50K19W-C-BRC3 ☐ ALD2-50K24W-C-BRC3
- ☐ ALD2-50K30W-C-BRC3

Mounting Style

- ☐ -SF (Standard Knuckle Slipfitter)
- -SFS (Photocell Knuckle Slipfitter)
- ☐ -FM (Square/Round Pole)
- ☐ -FB (Yoke/U-Bracket/Flood)

Part Number Breakdown

Example: ALD2-50K30W-C-BRC3-SFS

Family	Color Temperature	Wattage	Efficacy	Finish	Voltage	Distribution	Mount
	10W [100 W]					-SF	
		15W [150 W]					-SFS
ALD2- 50K [5000K]	19W [185 W]	C [170 lm/W]	BR [bronze]	c [100-277 VAC]	3 [Type III-S]	-FM	
		24W [240 W]				1	or
		30W [300 W]					-FB

Description

ALD2 series area lights offer substantial energy savings and a variety of options to fit any application. Durable, modern design looks great and has a low EPA. Optional mounts are available to fine tune lights to individual need. Optional dusk-to-dawn photocell is available on some mounts to automate operation and reduce operating cost. ALD2 series area lights are great for parking lots, roadways, car dealerships, school campuses, parks, and more.

Construction

- · Bronze finish aluminum housing
- Wide variety of mounting options available
- IP65 waterproof, suitable for wet locations

Electrical

- 100-277 VAC
- 1-10 V dimmer compatible
- 70+ CRI
- 50,000-hour L70 lifetime

Photometrics

- 170 lm/W
- Type III-S distribution

Mounting Options²

- Knuckle Slipfitter Mount (ALD-SF)
- Knuckle Slipfitter Photocell Style Mount (ALD-SFS)
- Square/Round Fixed Arm Pole Mount (ALD-FM)
- U-Bracket/Flood Mount³ (ALD-FB)

Application

Easily replaces traditional shoebox area/parking lot lights. Type III-S distribution and the these ideal for many applications including factories, warehouses, and other large, high ceiling spaces.

Warrantv

• Five (5) Year Warranty

Certifications and Compliances

- DLC 5.1 Premium listed
- Certified by UL UL 1598





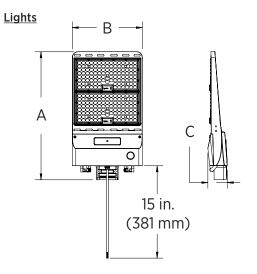




ALD2 Series

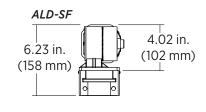
LED Parking Lot Area Light Specifications

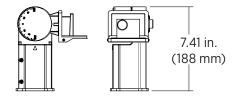
Dimensional Drawings

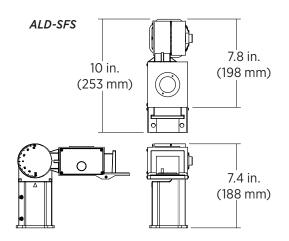


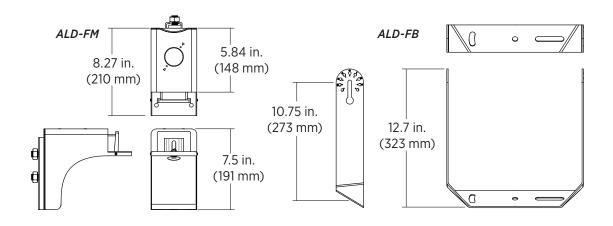
Model	Length (A)	Width (B)	Height (C)
ALD2-50K10W-C-BRC3	16.0	10:	.
ALD2-50K15W-C-BRC3	16.9 in. (429 mm)	12 in. (305 mm)	3.5 in. (88 mm)
ALD2-50K19W-C-BRC3	(429 11111)	(303 11111)	(00 111111)
ALD2-50K24W-C-BRC3	21.9 in.	12 in.	3.5 in.
ALD2-50K30W-C-BRC3	(557 mm)	(305 mm)	(88 mm)

Mounts











ALD2 Series

LED Parking Lot Area Light Specifications

Specifications

Mode	ALD2-	50K10W-C-BRC3	50K15W-C-BRC3	50K19W-C-BRC3	50K24W-C-BRC3	50K30W-C-BRC3
Intensity		17,000 lm	25,500 lm	31,450 lm	40,800 lm	51,000 lm
Power Consumption		100 W	150 W	185 W	240 W	300 W
Current	120 VAC	0.83 A	1.25 A	1.54 A	2 A	2.5 A
Draw	277 VAC	361 mA	542 mA	668 mA	867 mA	1.08 A
Operatir	ng Voltage		100-277 VAC			
Efficacy		170 lm/W				
Color Te	mperature	5000K				
Distr	ibution	Type III-S				
	CRI	70+				
Powe	r Factor	≥0.9				
Dimming 1–10 V						
IP Rating IP65						
Environme	Environmental Rating Suitable for wet locations, waterproof					
Rated L	ated Life (L70) 50,000 hours					
	Operating erature	-40°-113° F (-40°-45° C)				

Wiring Diagram

