

User Manual

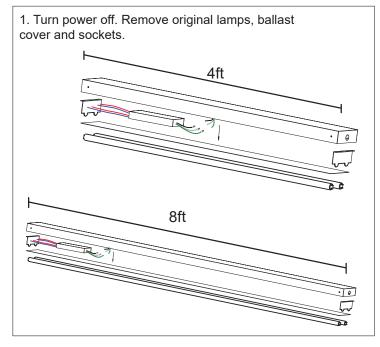
Part Number:

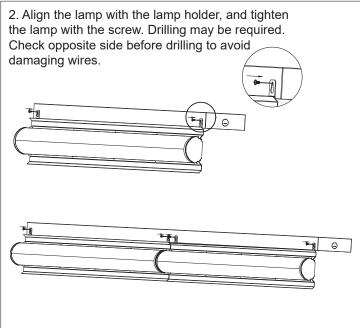
LSRD Series

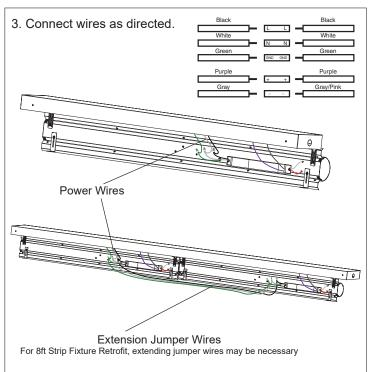
Important: Read all instructions prior to installation.

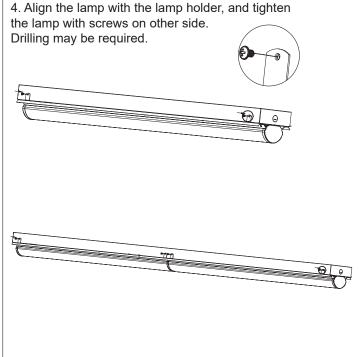
LED Retrofit Kit for 4ft and 8ft Strip Fixtures

Installation Instructions



















User Manual

Part Number:

LSRD Series

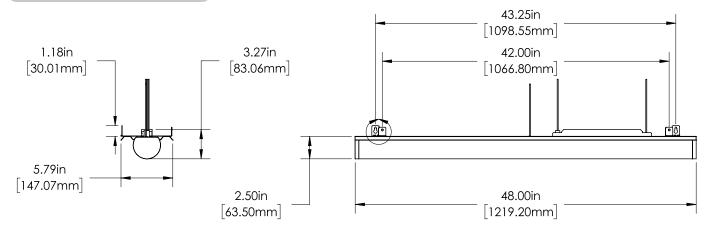
Important: Read all instructions prior to installation.

LED Retrofit Kit for 4ft and 8ft Strip Fixtures

Safety and Notes

- Risk of fire or electric shock. Fixture installation requires knowledge of luminaires electrical systems. If not qualified, DO NOT attempt installation. Contact a qualified electrician.
- Risk of fire or electric shock. Suitable for wet locations. Always turn off the power supply before installation. Risk of fire or electric shock. Suitable for non-insulated surface and frame. DO NOT cover fixture with insulation liner or similar material.
- DO NOT install fixture on unstable, loose or easily breakable surface.
- · DO NOT exert force on the surface of the fixture.

Dimensional Drawings



MOUNTING BRACKET HOLE SIZES

