

User Manual

LSLB-NWx-12V

Important: Read all instructions prior to installation.

Linkable LED Light Bar

Included Parts

- 1 Linkable LED Light Bar
- 1 Mounting Clip Kit
- 1 DC Connection Cable
- 1 Endcap

Optional Accessories

LSLB-NWCC - Cross Connector

LSLB-NWLC - L Connector (left)

LSLB-NWRC - L Connector (right)

LSLB-NWTMC - T Connector (4-way)

LSLB-NWTLC - T Connector (3-way, left)

LSLB-NWTRC - T Connector (3-way, right)

LSLB-I06 - 6" Interconnect Cable

LSLB-I12 - 12" Interconnect Cable

LSLB-I36 - 36" Interconnect Cable

LSLB-MC - Mounting Clip Kit

Specifications

LSLB-NWx-12V	
Operating Voltage Range	12 VDC
Maximum Run	16.4 ft (5 m) or 10 light bars
IP Rating	IP20



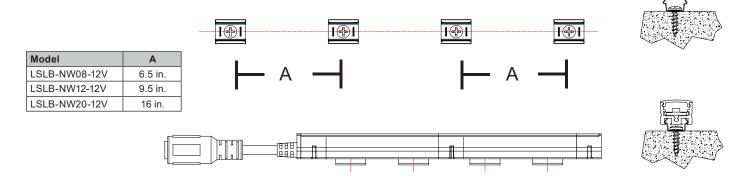
Safety and Notes

- Product should be installed in accordance with applicable national, state, and local building and electrical codes.
- Do not exceed the max run as listed in this manual.
- · This product is for use in dry indoor locations only.
- Use only the approved connectors. Do not attempt to modify light bars.
- Do not cover the light or allow the light to be in contact with material such as cloth which may pose a fire hazard.
- · Make certain to terminate each run with the provided endcap

Installation / Mounting

Clip Installation

Clip should be installed with a distance equal to approximately 80% of the light bar between each clip.



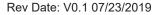
Magnetic Installation













User Manual

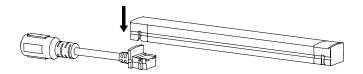
LSLB-NWx-12V

Important: Read all instructions prior to installation.

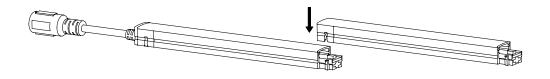
Linkable LED Light Bar

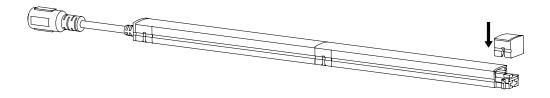
Installation / Linking

Single Light Bar



Multiple Light Bars*





*Note: Must not exceed max run. Use compatible connectors only.





