

NFTB Series

Important: Read all instructions prior to installation.

Top-Bending LED Neon Strip Light

Included Parts

- 1 Neon Strip Light
- 1 Endcap1 (NFTB-EC)
- 1 Straight Power Cable with Female Screw Connector¹ (NFTB-TS30)
- 1 Pigtail with Male Screw Connector (NFXB-PT30)
- ¹Comes sealed and attached

Optional Accessories

NFTB-AC5 - Flexible Aluminum Channel

NFTB-BJ1 - 1 ft Double 90° Interconnect Cable

NFTB-BJ4 - 4 ft Double 90° Interconnect Cable

NFTB-BJ8 - 8 ft Double 90° Interconnect Cable

NFTB-TS30 - 1 ft Straight Power Cable (strip to screw connector)

NFTB-ES30 - 1 ft 90° Side Power Cable (strip to screw connector)

NFTB-BS30 - 1 ft 90° Bottom Power Cable (strip to screw connector)

NFTB-C1 - 1 m Rigid Aluminum Channel Kit

NFTB-CONN - Butt Connector

NFTB-SJ1 - 1 ft Straight Interconnect Cable

NFTB-SJ4 - 4 ft Straight Interconnect Cable

NFTB-SJ8 - 8 ft Straight Interconnect Cable

NFTB-UB - 2x Bottom Mount Bracket

NFTB-UC - 2x Top Mount Bracket

NFTB-EC - End Cap

NFXB-PT30 - 1 ft Power Cable (screw connector to DC power)

NFXB-SEAL10ML - 10 ml Weatherproof Sealant

Specifications

NFTB-x5M		
Power Consumption (1 section)	R,G,B	27K, 40K, 65K
	45 W (2.74 W per ft)	70 W (4.27 W per ft)
Operating Voltage Range	24 VDC	
Length (1 section)	16.4 ft (5 m)	
Maximum Run	2 Sections	
Operating Temperature	-4°-113° F (-20°-45° C)	
IP Rating	IP65²	
Weight (1 section, strip only)	2 lb 4 oz (1.02 kg)	

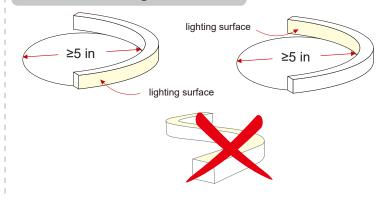
²When properly sealed using accessory sealant (NFXB-SEAL10ML)



Safety and Notes

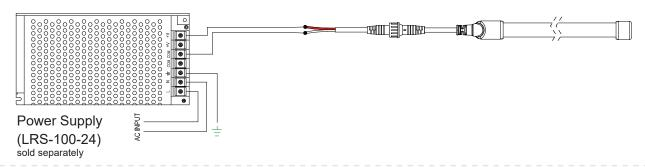
- Product should be installed in accordance with applicable national, state, and local building and electrical codes.
- Do not attach with anything other than double-sided adhesive or associated accessory hardware.
- Do not mount on or near sharp objects which may damage insulation or in tight spaces where it may be pinched such as a door or window.
- Do not cover the light or allow the light to be in contact with material such as cloth which may pose a fire hazard.
- Do not operate the light when tightly coiled or in a position where the light is continually flexing.
- Endcap must be installed on one end to safely terminate run.
- Do not bend to severe/extreme angles and do not bend in directions other than those described.

Maximum Bending Arc



Wiring Diagram

Neon Strip













NFTB Series

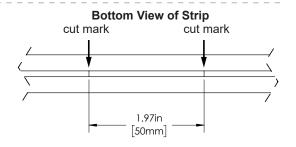
Important: Read all instructions prior to installation.

Top-Bending LED Neon Strip Light

Cutting Strip to Length

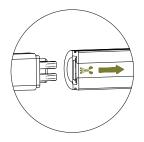
Neon strips can be cut approximately every 2" at the indicated cut marks on the strip. Cut marks will be visible through a small slit on the bottom of the strip. Do not attempt to cut strips anywhere other than at indicated cut marks

Note:Proper connector(s) and sealant must be used to join strips and terminate runs to maintain IP65 water resistance and avoid potential damage to strips.

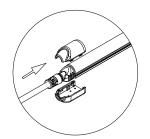


Installation Instructions

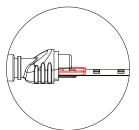
- 1. Ensure end cap, power connection, and any additional interconnects are firmly connected and properly sealed. Typical assembly examples pictured below.
- 2. Install with adhesive (not included) or desired optional accessory mounting option.
- 3. Apply power and ensure light(s) operate properly.



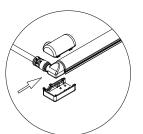
Power Cable Connection



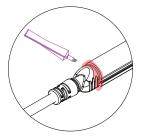
Straight Power Cable (NFTB-TS30) Installation



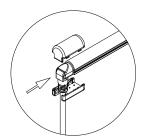
Plastic Spacer (insert on top of chip side)



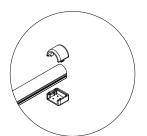
90° (Side) Power Cable (NFTB-ES30) Installation



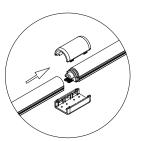
Sealant (NFXB-SEAL10ML) Application



90° (Bottom) Power Cable (NFTB-BS30) Installation



Endcap (included) Installation



Butt Connector Installation









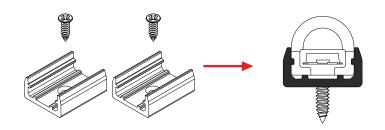


NFTB Series

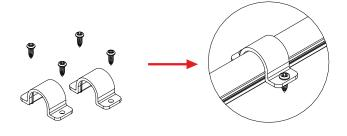
Important: Read all instructions prior to installation.

Top-Bending LED Neon Strip Light

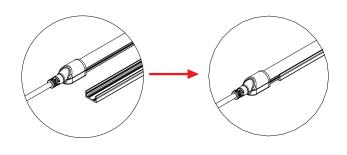
Installation Accessories



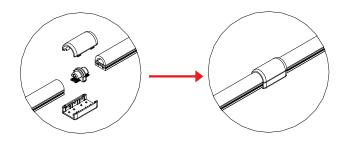
NFTB-UB - 2x Bottom Mount Bracket



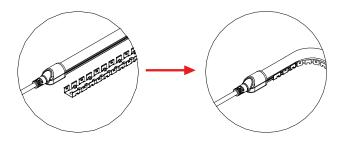
NFTB-UC - 2x Top Mount Bracket



NFTB-C1 - 1 m Rigid Aluminum Channel Kit



NFTB-CONN - Butt Connector



NFTB-AC5 - Flexible Aluminum Channel











NFTB Series

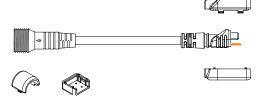
Important: Read all instructions prior to installation.

Top-Bending LED Neon Strip Light

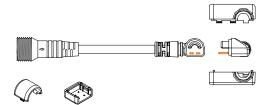
Wiring Accessories



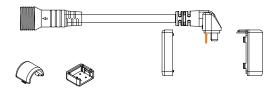
NFXB-PT30 - 1 ft Power Cable (screw connector to DC power)




NFSB-TS30 - 1 ft Straight Power Cable (strip to screw connector)



NFSB-ES30 - 1 ft 90° (Side) Power Cable (strip to screw connector)



NFSB-BS30 - 1 ft 90° (Bottom) Power Cable (strip to screw connector)



NFSB-SJ1 - 1 ft Straight Interconnect Cable NFSB-SJ4 - 4 ft Straight Interconnect Cable NFSB-SJ8 - 8 ft Straight Interconnect Cable



NFSB-BJ1 - Double 90° (Bottom) Interconnect Cable NFSB-BJ4 - Double 90° (Bottom) Interconnect Cable NFSB-BJ8 - Double 90° (Bottom) Interconnect Cable

4400 Earth City Expy, St. Louis, MO 63045 •







